



Contents

Performance Highlights	- 1
Chairman's Report	2
Board of Directors	4
Corporate Governance	6
Financial Statements	13
Directors' Report	14
Directors' Declaration	14
Independent Audit Report	15
Statement of Comprehensive Income	19
Statement of Financial Position	19
Statement of Changes in Equity	20
Statement of Cashflows	20
Notes to and Forming Part of the Financial Statement	21
Shareholder Information	32
Corporate Directory	33

Investment Objectives

Over time the Company aims to:

- Provide a positive rate of return to shareholders via a combination of capital growth and income
- Provide shareholders with regular dividends and;
- Preserve the capital of the Company.

Approach to Investing

The investment philosophy is built on taking a medium – long term view of value which means the aim is to buy and hold assets over the longer term.

Investment Performance

The company generated a net profit after tax of K3.32 million for the year ending 31 December 2020 compared with the net profit of K14.44 million for the previous year.

2020 Highlights

Net Profit

K3.3m

▼ by K11.12m or 77.0%

Net Asset

K78.3m

▲ by K3.6m or 4.9%

Earnings per share

K0.07

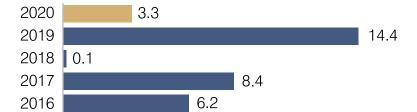
▼ by K0.22 or 75.8%

NTA per share

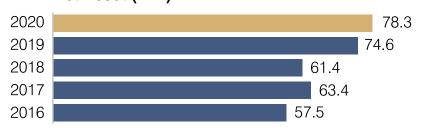
K1.59

▲ by K0.06 or 3.9%

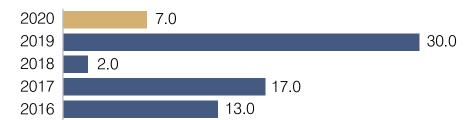




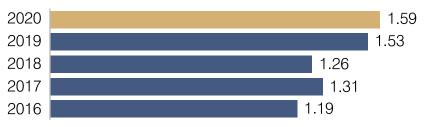
Net Asset (K'm)



EPS (Toea)



NTA per share (PGK)



Chairman's Report

2020 was a challenging year for KAML shareholders, with the global economy recovering from the Covid-19 pandemic and the collapse in financial markets experienced early in the year. The Company has performed respectably well in difficult conditions and is strongly placed for the challenging market conditions which lie ahead.

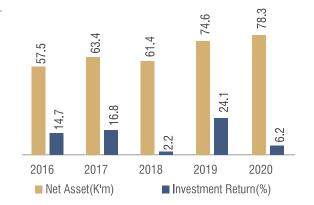


KINA ASSET MANAGEMENT LIMITED has recorded a net profit after tax (NPAT) of K3.3 million for the year ended 31 December 2020 (2019: K14.4 million). The result was provided by a portfolio return of 6.2% for our shareholders, in a market which has begun its recovery from the dramatic falls recorded in the first quarter of 2020.

The company's net assets stood at K78.3 million as at 31 December 2020, an increase of 5.5% from the previous year (2019: K74.6 million).

Net tangible asset backing per share as at 31 December 2020 was K1.59, an increase of 3.9% from the previous year (2019: K1.53), before payment of a full-year dividend in 2020 of K0.04 per share. The company's net asset position and investment returns for the past five years are shown in Exhibit 1.0.

EXHIBIT 1.0 - NET ASSETS & INVESTMENT RETURN



Investment Performance

The performance in 2020 reflects the Company's strategic investment approach which focuses on long-term holdings of leading businesses in PNG and Australia, generating strong returns in rising markets, and limiting downside in more challenging market conditions.

Main components of the result were:

Capital losses of K5.2 million resulting from falls in the prices of most of the company's share holdings. Amongst the few companies reporting gains were Bank of South Pacific (BSP K0.3 million) and Credit Corp (K.0.2 million) in PNG, and CSL (K0.2 million) and ResMed (K0.1 million) in Australia.

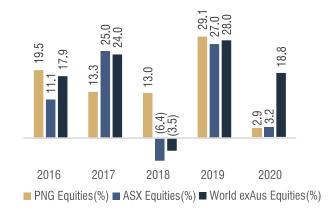
Dividend and interest income of K3.7 million. Key contributors were BSP (K1.6 million), Credit Corporation (K0.3 million), and Kina Securities (K0.2 million).

Dividend income from the Company's Australian share holdings totaled K0.6 million.

The Australian dollar rose strongly against the PNG Kina during the year, and a nominal currency translation gain of K6.3 million was recorded.

The investment performance of the Company over the past five years is shown in Exhibit 2.0.

EXHIBIT 2.0 – INVESTMENT PERFORMANCE



The portfolio's performance against its respective benchmark indices were mixed; Domestic PNG shares (+2.9%) outperformed the KSI Home Index (1.5%); Australian shares (+3.2%) underperformed the S&P/ASX200 Index (+4.4%); and International shares (+18.8%) underperformed the MSCI World (ex-Australia) Index (+19.5%).

Investment Portfolio

Asset Allocation at 31 December 2020 was 38.7% invested in Domestic shares, fixed income and cash, and 61.3% invested in International shares and cash. The asset allocation broadly reflects the Company's domestic/international benchmark weights of 40%/60% respectively.

The Company's key investment holdings are summarised in Exhibit 3.0.

Investment Strategy

As a long term investor the Company is generally not a trader of the securities that make up its portfolio. The Company's investment manager, Kina Funds Management Limited, takes a long term view of markets and investments, and sets its portfolio accordingly.

During the early part of the year, the Company continued to increase its exposure to companies added to the investment portfolio in 2019. This program was suspended as the Covid-19 pandemic led to falls in global share markets in many cases larger than those reported during the Global Financial Crisis. As a result of the falls in shares prices and the cautious approach to adding to portfolio holdings as markets recovered in the second half of 2020, the Company's cash weighting increased to 9.8% at 31 December (2019:8.3%).

EXHIBIT 3.0 - INVESTMENT PORTFOLIO

Investments	% of Portfolio
Domestic	•
Cash	3.1%
Fixed Income	2.4%
Equities	
Bank South Pacific	19.3%
Credit Corporation	4.7%
Kina Securities Limited	6.3%
City Pharmacy	0.5%
Oil Search Limited	2.4%
Total Domestic Portfolio	38.7%
International	
Cash	6.6%
Equities	
ANZ Bank Limited	3.6%
Westpac Bank Limited	3.0%
Mirvac Group	5.1%
Transurban Group	4.7%
CSL Limited	7.6%
Telstra	4.4%
Boral Limited	1.1%
ResMed Inc	1.2%
Sonic Healthcare	0.8%
Suncorp Group Limited	2.0%
Sydney Airport	1.0%
Worley Parsons	1.2%
A2 Milk Company Limited (A2M)	2.2%
Vanguard International	12.5%
BlackRock Ishares	4.3%
Total International Portfolio	61.3%
Total Portfolio	100%

Outlook

In my last report to shareholders, I noted share markets across the world had recorded some of their largest losses on record during the first quarter of 2020. As the outlook appeared uncertain, the directors had decided not to pay a final dividend for 2019. The Company's earnings and dividends history are shown in Exhibit 4.0.

At the time of writing of this report, the PNG Government had relaxed some restrictions on economic activity to limit a surge in reported Covid-19 cases in early 2021, and the first doses of vaccines made available under programs facilitated by Covax and the Australian Government were distributed throughout the Provinces.

In Australia, State and Federal Governments, who had been very successful in controlling the spread of the virus, have been slower than their counterparts in the United States and Europe in easing restrictive measures. In other parts of world, notably India and some other developing nations, the pandemic is only recently beginning to seriously affect the population.

EXHIBIT 4.0 - EARNINGS & DIVIDENDS PER SHARE



The outlook for markets appears to reflect these differing circumstances. In most parts of the world, including Australia accommodative monetary and fiscal policies, high vaccination rates, and the relaxation of restrictions on activity have combined to facilitate strong economic recovery, and optimism in share markets. For the one-year period to 31 March 2021, the S&P500 Index has risen 53.7% and the ASX200 Index 33.7%, in local currency terms. In PNG, where the lack of market liquidity meant shares prices were largely unaffected by the onset of the pandemic early last year, the KSi Index has risen only 9.2%.

The Company is cautiously optimistic about the future and accordingly, has made the decision to declare a final dividend of 4 toea per share for 2H/2020.

Summary

Later in this Report the company's corporate governance policies – including the Board's Code of Conduct and approach to Risk Management - are outlined in detail. The Company is committed to current best practice in corporate governance and these policies are reviewed each year to ensure they are reflective of that standard.


I and my fellow directors thank you for your unwavering support and confidence in the Board and management of KAML. Uncertainty notwithstanding, KAML is well-positioned and willing to continue to uphold its commitment to you, our valued shareholder.

Sir Rabbie Namaliu, GCL, KCMG, CSM

Chairman

The Board of Directors

The names, particulars and other office holdings of the directors and office holders of the company during or since the end of the financial year are:




SIR RABBIE NAMALIU GCL, CSM, KCMG CHAIRMAN

Sir Rabbie Namaliu is a distinguished statesman with more than nine years of board experience in the financial services and mining and petroleum industries in PNG. Sir Rabbie retired as Chairman of Kina Bank and Kina Securities Group in May 2018.

Sir Rabbie is a former Prime Minister of PNG and former Speaker of the PNG National Parliament. Sir Rabbie also had ministerial experience in Foreign Affairs & Trade, Treasury, Primary Industry, Petroleum and Energy and other areas of government responsibility. As Treasure, Sir Rabbie represented PNG as Governor on the Board of the IMF, World Bank and ADB in 2006 to 2007. Before entering politics, he was a Chairman and Secretary of the PNG Public Services Commission, Provincial Commissioner of East New Britain and Principal Private Secretary to the Chief Minister of PNG, Sir Michael Somare before Independence. In 1973 he was Senior Tutor and Lecturer in History at the University of Papua New Guinea.

Sir Rabbie is Chairman of Kramer Ausenco Limited (appointed 2010), Kina Asset Management Limited (appointed 2008), retired from Kina Investment & Superannuation Services Limited (appointed 2012) in May 2018. In addition, Sir Rabbie retired as a Director of Era Resources in 2018 and appointed as a Director of Yandera Mining Limited in 2018, Bougainville Copper Limited (appointed 2011). InterOil Corporation (appointed 2012 and retired on the 22nd February 2018), South Pacific Post Limited (appointed 2013).

In 2011, Sir Rabbie was appointed the Chairman of the 2012 PNG Games Host Organising Committee by the East New Britain Provincial Government to plan and coordinate preparations for the 2012 PNG Games held in Kokopo, PNG. In December 2019, Sir Rabbie was appointed by the Australian Government as a member of the Advisory Board of the Pacific Security College based at the Crawford School of Public Policy at the Australia National University in Canberra, Australia. Sir Rabbie is a member of the PNG Institute of Directors.



GREGORY TAYLOR AO

NON - EXECUTIVE DIRECTOR

Gregory Taylor is a past Chairman or Director of several companies in PNG. Greg has had extensive experience in Australian Government administration, across senior positions in Treasury and Prime Minister and Cabinet before being appointed to the position of Chairman, Industries Assistance Commission. He then headed in turn three Departments of State responsible respectively for employment, education and training; primary industry and resources; and industry, science and technology. In 1997 he became Executive Director at the IMF for Australia, PNG and a number of other Pacific and East Asian countries, as a consequence directly representing PNG's economic interests at the IMF. From 2000 he advised the then Secretary of the Treasury in PNG, and Chaired the original Superannuation Task Force, whose recommendations provided the foundation of the reformed superannuation system in PNG.



SYDNEY GEORGE YATES OBE

MANAGING DIRECTOR

Syd Yates is a Founding Director of KAML (appointed 2008) and during his time with the company has served as Chief Executive Officer and Managing Director.

He has significant experience in banking, finance and investment leadership roles.

Syd is currently Chairman of PNGX-listed, diversified financial services group Credit Corporation PNG after joining the Group as a Director in 2018.

Before this role, Syd was Kina Group Managing Director and CEO. He retired from that role in 2018 after 21 years as the driving force behind the Group's emergence as Papua New Guinea's largest diversified financial services group. During that time, he also guided Kina to its acquisition of Maybank PNG and its dual listing on the PNGX and the ASX.

He has also played an important role as a prime mover behind the establishment of the Port Moresby Stock Exchange (now PNGX) and was a Founding Director, before retiring in December 2017.

Syd has also fulfilled roles as Managing Director and Chief Executive Officer of First Investment Finance Limited, a Director of Air Niugini Limited, Chairman of Bmobile Limited and Director of the Business Council of PNG.

Beyond his business life, Syd has made a significant contribution to the community and sport in PNG.

Syd retired from being a Director and Chairman of Fundraising of the Papua New Guinea Olympic Committee and Commonwealth Games Association of PNG in June 2020. Syd also served as PNG's Chef de Mission at the 2004, 2008 and 2012 Olympic Games.

In recognition of his contribution to the PNG community, he was appointed an Officer of the Most Excellent Order of the British Empire in 2007.

Syd is a fellow of the Australian Institute of Company Directors, the Australian Institute of Management, the Financial Services Institute of Australasia, and a member of the PNG Institute of Directors.



MONICA SALTER

NON - EXECUTIVE DIRECTOR

Mrs Monica Salter is a business woman who has managed her family business in Real Estate and Gaming, for 34 years as Shareholder and Managing Director.

She was an Independent Non-Executive Director of Westpac PNG Board from 2011 – 2016. A Board Director of the PNG Institute of Directors for 2 years in 2001 and was elected as a 'Fellow' in 2009.

Mrs Salter is a current member of the Rotary club of Port Moresby since 1998, a current member of the Salvation Army Advisory Board since 2008 and a current member of Soroptimist International Port Moresby since 2010. She is also a Commissioner for Oaths since 2007.

Kina Asset Management Limited (KAML) has adopted an approach to Corporate Governance that seeks to meet globally accepted market practice.

The Board ensures that it complies with the requirements of the Papua New Guinea National Stock Exchange (PNGX). It also closely monitors developments in corporate governance principles and practice in other countries and, where appropriate, revises the Company's Corporate Governance framework to address these.

KAML is mindful of the advantages of demonstrating to investors that its corporate governance standards meet the requirements expected of companies listed in countries such as Australia. This Corporate Governance Statement therefore refers to the ASX Corporate Governance Council's Principles and Recommendations 3rd Edition (the ASX Corporate Governance Principles).

The Board of KAML is cognisant of its responsibilities to shareholders. The underlying tenet of KAML's Corporate Governance framework is to ensure that KAML deals fairly and openly with all its stakeholders.

1. The Board of Directors

a) Code of Conduct

The Board has adopted the following Code of Conduct, providing guidance to directors in performance of their duties.

1.1 Care, Skill and Diligence

The Board expects directors to demonstrate the highest standards of care, skill and diligence when performing the functions of the office of director and exercising the powers of a director. Preparation for meetings, commitment to reading the Board papers and contributing to the Board debate are crucial.

1.2 Honesty and Good Faith

A director must act honestly, in good faith, and in the best interests of the Company as a whole when performing the functions of the office of director.

1.3 Proper Purpose

A director must use the powers of office only for a purpose consistent with and intended to give effect to the legitimate corporate objectives of the Company.

1.4 Primary Responsibility

A director's primary responsibility is to the Company, but a director may also have appropriate regard to the interests of people who have continuous or regular dealings with the Company including customers, employees and suppliers.

1.5 Misuse of Information

A director must not use information acquired as a director to gain an improper advantage for the director

or for someone else associated with the director or to cause detriment to the Company.

1.6 Misuse of Position

A director must not misuse his or her position as a director to gain an improper advantage for the director or for someone else associated with the director or to cause detriment to the Company.

1.7 Conflicts of Interest

A director must not give preference to personal interests, or to the interests of any associate or other person, where to do so would be in conflict with the best interests of the Company.

1.8 Disclosure of Interests

A director must disclose to all other directors in accordance with the relevant Company policy any personal interest or interest of an associate that could give rise to an actual or perceived conflict in relation to the conduct of the company's affairs.

1.9 Consequential Benefit

A director has a duty to advise the Company of any unrelated business opportunities that the director became aware of solely as a result of his or her being a director of the Company and subsequently exploited for their personal benefit or the benefit of an associated person.

1.10 Use of Company Resources

A director must use the resources of the Company only for the direct benefit of the Company.

1.11 Confidentiality

Confidential information received by a director in the course of his or her duties remains the property of the Company and must not be disclosed to any other person without the prior written consent of the Chairman of the Company unless the disclosure is required by law.

1.12 Business Decisions

When making a business decision, a director must make the decision for a proper purpose in good faith and in the best interests of the Company as a whole. Directors must diligently inform themselves about the subject matter of the decision, prudently weigh the risks relative to the rewards and arrive at the decision by a process of rational analysis not arbitrary choice.

1.13 Reliance on Information

Directors may rely on information or advice from Company Board committees, officers and competent experts and advisers provided they do so in good faith and make reasonable independent inquiry to ensure the information or advice has a sound basis.

1.14 Delegation

When delegating a director's powers to an executive of the Company a director must enquire as to the delegate's reliability and competency and must reasonably believe in good faith that the delegate will act in conformity with the director's duties and the Company Constitution. The fact that a director's powers have been delegated does not relieve the director of responsibility for the exercise of those powers.

1.15 Legal Compliance

Directors must take all reasonable steps to ensure that the Board's decisions are within the letter and spirit of the law and that measures are in place to ensure that the Company implements decisions of the Board in such ways that the Company is in compliance with all the laws and regulations that apply to it.

1.16 Reputational Risk

A director should not engage in conduct in their personal or private life that it is likely to have an adverse effect on the reputation of the Company.

1.17 Abide by and comply with this code, the law and applicable KAML policies and procedures

Directors are subject to diverse legal responsibilities and should be familiar and comply with all relevant laws and regulations applicable to them. Accordingly, directors must not take any action, or fail to take any action, that may breach the law or applicable KAML policies, procedures or practices.

Directors must complete all induction and education programs required of them by the Board to build and maintain their awareness and understanding of relevant laws, policies, procedures and practices from time to time.

1.18 How should breaches of the Code be reported?

Any breaches of this Code should be reported to the Chairman of the Board or the Chairman of Audit and Risk Committee. Suspected violations will be investigated by or at the direction of the Board and appropriate action will be taken in the event that a violation is confirmed.

1 19 Further Information

If a director needs more information or is unsure of KAML's expectations or his or her obligations under this Code and other associated policies and procedures of KAML, he or she, must first contact the Company Secretary or the Chairman who will determine what action shall be taken to deal with the concern.

1.20 How will compliance with the Code be assessed

The annual performance evaluation of each Director will include a consideration of compliance with this Code.

1.21 Signed Acknowledgement of the Code

Each director upon appointment must confirm his understanding of and commitment to the expectations of the Code. This includes a signed acknowledgement to abide by the Code.

b) Role and Responsibility of the Board

Key functions of the Board include:

- overall strategy of the Company, including operating, financing, dividend, and risk management;
- approving an annual strategic plan and an annual budget for the Company and monitoring results on a regular basis;
- ensuring that appropriate risk management systems are in place, and are operating to protect the Company's financial position and assets;
- ensuring that the Company complies with the law and relevant regulations, and confirms with the highest standards of financial and ethical behaviour;
- · establishing authority levels;
- directors' remuneration;
- selecting, with the assistance of the Audit Committee, and recommending to shareholders, the appointment of external auditors; and
- approving financial statements.

The Board has delegated to management responsibility for:

- developing the annual operating and capital expenditure budgets for Board approval, and monitoring performance against these budgets;
- developing and implementing strategies within the framework approved by the board, and providing the Board with recommendations on key strategic issues;
- developing and maintaining effective risk management policies and procedures; and
- keeping the Board and the market fully informed of material developments.

Membership, expertise, size and composition of the Board

The ASX Corporate Governance Principles determine that the majority of the Board should be independent.

At the date of this Report, the Board comprises four directors, three Independent Non-Executive Directors and the Managing Director. In accordance with the Company's Constitution, at each Annual General Meeting one third of the company's Directors, in addition to any Director appointed during the year, excluding the Managing Director, must offer themselves for re-election by the shareholders.

1. The Board of Directors (continued)

The Board has a broad range of skills, experience and expertise that enables it to meet its objectives. The Board accepts that it has responsibility to shareholders to ensure that it maintains an appropriate mix of skills and experience within its membership.

As is typical of small financial markets, there are in Papua New Guinea, very considerable demands on the relatively small numbers of people with the skills and experience to fill the demanding role of Non-Executive Director on the Boards of the nation's corporate institutions.

In these circumstances, it is inevitable that a number of the Non-Executive Directors of KAML will also have roles on the Boards, or in Senior Management, of institutions that may be significant shareholders in, or substantial customers of, the Company. Directors of KAML are meticulous in handling situations where there could potentially be conflicts of interest, by declaring their interests in advance, and absenting themselves from any consideration of matters where a conflict might arise. The Company's Corporate Governance framework requires directors to disclose any new interests (including new directorships or equity interests) at each Board meeting, as well as to alert the Board to any potential or perceived conflicts of interest that have occurred since the last meeting or may occur throughout the meeting.

The Board does not accept that any office bearer and / or employee of an institutional shareholder will have an automatic right to be appointed to the Board.

d) Role and selection of the Chairman

The Chairman is elected by the Directors and their role includes:

- ensuring all new Board members are fully aware of their duties and responsibilities;
- providing effective leadership on the company's strategy;
- · presenting the views of the Board to the public;
- ensuring the Board meets regularly throughout the year, and that Minutes are taken and recorded accurately;
- setting the agenda of meetings and maintaining proper conduct during meetings; and
- · reviewing the performance of non-executive Directors.

The Chairman is not permitted to occupy the role of the Managing Director.

Sir Rabbie Namaliu, who sits on the Board as an Independent Non-Executive Director, is the current Chairman.

e) Director independence and conflict of interest

Directors are determined to be independent if they are judged to be free from any material or other business relationship with the Company that would compromise their independence.

In assessing the independence of Directors, the Board will consider a number of criteria including:

- whether a Director is an executive of the Company;
- whether a Director is a substantial shareholder of the Company or otherwise associated directly with a substantial shareholder of the Company;
- whether a Director has a material contractual relationship with the Company or other group member other than as a Director of the Company; and
- whether a Director is free from any interest and any business or other relationship which could, or could reasonably be perceived to, materially interfere with the Director's ability to act in the best interests of the Company. This information is assessed by the Board to determine whether on balance the relationship could, or could reasonably be perceived to, materially interfere with the exercise of the Director's responsibilities. Materiality is assessed on a case-by-case basis.

As noted earlier, the Board is cognisant of the need to avoid conflicts of interest and it has in place policies and procedures for the reporting of any matter, which may give rise to a conflict between the interests of a Director and those of the Company. These arrangements are designed to ensure that the independence and integrity of the Board are maintained.

Financial Note [17], Related Party Transactions, provides details of Directors' interests.

f) Meetings of board attendance

The Board schedules meetings at least four times per year, and meets on other occasions as necessary to deal with matters requiring attention.

The Chairman, in consultation with the Managing Director, determines meeting agendas. Meetings provide regular opportunities for the Board to assess KAML's management of financial, strategic and major risk areas. To help ensure that all Directors are able to contribute meaningfully, papers are provided to Board members one week in advance of the meeting. Broad ranging discussion on all agenda items is encouraged, with healthy debate seen as vital to the decision making process.

g) Review of Board Performance

The Board is cognisant of the need to continually identify areas for improvement; to ensure that it meets the highest standards of corporate governance; and for the Board and each Director to make an appropriate contribution to the Company's objective of providing value to all its stakeholders.

h) Board access to information and advice

All Directors have unrestricted access to company records and information and receive regular detailed financial and operational reports to enable them to carry out their duties. The Chairman and the other Non-Executive Directors have the opportunity to meet with management for further consultation, and to discuss issues associated with the fulfilment of their roles as Directors.

2. Committees

a) Board Committees and Membership

The Board has established one Committee; namely the Audit and Risk Committee (ARC or the Committee).

b) Committee Structure

Committee members are chosen for the skills, experience and other qualities they bring to the Committee.

The Committee provides a report to the Board at the next Board meeting following each Committee meeting and tables the most recent Meeting minutes. The ARC is comprised of two Non-Executive Directors. The Board appoints both the Members and the Chair of the Committee.

c) Audit and Risk Functions

The ARC is delegated by the Board with responsibility for reviewing and monitoring the:

- integrity of the financial statements and the financial reporting and audit process;
- external auditor's qualifications, performance and independence;
- systems of internal control of KAML;
- systems for ensuring operational efficiency and cost control:
- systems for approval and monitoring compliance with laws and regulations (both in Papua New Guinea and overseas);
- Implementation of Board decisions by management and making recommendations to the Board for the appointment of the external auditor.

In the course of fulfilling its mandate, the Committee meets with the external auditors.

i) Annual Financial Statements

The ARC reviews the annual financial statements to determine whether they are complete and consistent with the information known to Committee members and to assess whether the financial statements reflect appropriate accounting principles.

ii) External Audit

The ARC is responsible for making recommendations to the Board on appointment and terms of engagement of the external auditors. The selection is made from appropriately qualified companies in accordance with Board policy. The Board submits the name of the recommended appointee to shareholders for ratification.

The Committee ensures that significant findings and recommendations made by the external auditors are received and discussed promptly, and that management responds to recommendations by the external auditors in a timely manner.

The external auditor is invited to the Annual General Meeting of shareholders and is available to answer relevant questions from shareholders.

iii) Compliance

The ARC reviews the effectiveness of the systems for monitoring compliance with all legal and regulatory obligations and the Constitution of the Company. The Committee obtains regular updates from management and satisfies itself that all regulatory compliance matters have been considered in the preparation of the financial statements. Reviews of the findings of any examinations by regulatory agencies are undertaken and the Chairman of the Audit and Risk Committee has the right to approach a regulator directly in the event of a prudential issue arising.

iv) Risk Management

The Committee's role in the Group's risk management process are detailed in 3(b).

3. Risk Management

a) Approach to Risk Management

The Company's Risk Management activities are aligned to the achievement of KAML's Objectives, Goals and Strategic Focus Plans.

KAML distinguishes the following major risks:

Credit Risk – The potential for financial loss where a customer or counter party fails to meet their financial obligation to the Company.

Market Risk – The potential financial loss arising from the Company's activities in financial, including foreign exchange, markets.

Liquidity Risk – The risk of failure to adequately meet cash demand in the short term without incurring financial losses.

Interest Risk – Risk to earnings from movement in interest rates.

3. Risk Management (continued)

Operational Risk – The risk of loss resulting from inadequate or failed internal processes, people, or from external events, including legal and compliance risk. The Board of Directors monitors the above risks which are managed on a day to day basis by Kina Funds Management Ltd (KFM) with whom KAML has an Investment Management Agreement.

KFM's risk management policy ensures that KAML has in place acceptable limits for the risks identified. The risk management approach encompasses the following:

- i. defining the types of risks that will be addressed by each functional or policy area
- ensuring that mechanisms for managing (identifying, measuring, and controlling) risk are implemented and maintained to provide for organisation wide risk management
- iii. developing information systems to provide early warning, or immediate alert, of events or situations that may occur, or already exists, that could create one or more types of risk for the Company
- iv. creating and maintaining risk management tools, such as policies, procedures, controls and independent testing, personnel management and training, and planning.

b) Risk Management roles and Responsibilities

The Board accepts responsibility for ensuring it has a clear understanding of the types of risks inherent in the Company's activities. Therefore, responsibility for overall risk management in KAML is vested with the Board. There is a formal system of financial and operational delegations from the Board to management. The Board has also delegated to the Audit and Risk Committee responsibility for overview of loss control and for overseeing the risk management function. The Audit and Risk Committee is responsible for providing regular reports and recommendations to the Board on the risk management activities of the Company.

c) Management Assurance

The Board is provided with regular reports about KAML's financial condition and its operating performance by KFM. Annually management certifies to the Board that:

- the financial records of the Company have been properly maintained and that they accurately record the true financial position of the Company.
- ii. the financial statements and notes meet all appropriate accounting standards.
- iii. there are sound systems of risk management and control that are operating effectively.

4. Ethical Behaviour

KAML recognises its responsibilities as an investment company and is committed to being a responsible corporate citizen. The Company interprets its responsibilities as not only requiring it to abide by Papua New Guinean laws, but also requiring it to conduct its business in accordance with internationally accepted practices and procedures.

The Company believes that these same responsibilities extend from the board and management to all workers providing services for the Company, whether or not they are employees of the Company.

a) Code of Operations

The Company recognises the importance of conducting its operations in a manner consistent with the principles of honesty, integrity and fairness. Compliance with the relevant laws and regulations of each province in which it operates is expected.

b) Shareholders and the Financial Community

The Company is committed to increasing shareholder value in a manner consistent with its responsibilities to all stakeholders.

The Company recognises the benefits of fair, accurate, timely and understandable disclosure and aims to keep shareholders informed as to its true and fair financial position and performance.

c) Political Environment

The Company may represent its views to governments and other third parties on matters which affect its business interests and the interests of its shareholders, employees and others involved in their businesses and operations.

d) Competition

The Company supports the principles of free and fair competition in the market in compliance with applicable competition and consumer protection laws.

e) Privacy and information

The laws in relation to privacy, and the use of confidential or price sensitive information, will be respected by the Company.

f) Conflicts of Interest

Conflicts of interest should be avoided. Where a conflict of interest does arise, full disclosure must be made and all relevant persons must not participate in any related decision-making process.

Directors and Management of the Company are subject to restrictions on buying, selling or subscribing for securities in the Company if they are in possession of inside information, i.e. information which is not generally available and, if it were generally available,

a reasonable person would expect to have a material effect on the price or value of the securities of the Company.

Further, Directors and management may only trade in the securities of the Company, subject to complying with insider trading restrictions, during each of the eight weeks following the announcements of half yearly and yearly profit or the date of issue of a prospectus.

Management should discuss proposed share trades with the Managing Director in advance, who will monitor and keep a register of such activities. Directors should discuss proposed share trades with the Chairman in advance.

In addition, Directors and management must not trade in any other entity if inside information on such entity comes to the attention of the Director or management by virtue of holding office as an Officer of the Company.

5. Market Disclosure

The Company's continuous disclosure regime is fundamental to the rights of shareholders to receive information concerning their securities. The most important aspect of the Company's shareholder communication policy is to comply with the continuous disclosure regime and to implement best practice disclosure policy.

As a listed public company, the Company is required to comply with a continuous disclosure obligation contained in the Listing Rules of PNGX (Listing Rules). This continuous disclosure obligation is complemented by requirements under the Securities Act 1997 (PNG) (Securities Act).

Under Listing Rule 3.1, the Company is required to notify PNGX immediately it is or becomes aware of: any information concerning it that a reasonable person would expect to have a material effect on the price or value of the Company's securities.

The Company must not release this information to any other person (such as the media) until it has given the information to PNGX and received an acknowledgment that PNGX has released the information to the market (Listing Rule 15.7).

a) Exceptions to disclosure

Disclosure under Listing Rule 3.1 is not required where each of the following conditions is satisfied:

- a. a reasonable person would not expect the information to be disclosed;
- b. the information is confidential, and
- c. one or more of the following applies:
 - it would be a breach of a law to disclose the information;
 - (ii) the information concerns an incomplete proposal or negotiation;

- (iii) the information comprises matters of supposition or is insufficiently definite to warrant disclosure;
- (iv) the information is generated for the Company's internal management purposes; or
- (v) the information is a trade secret.

The Company must meet its continuous disclosure obligations as soon as any one of paragraphs (a),

(b) and (c) is no longer satisfied. For example, any information which is not confidential does not qualify for exception from disclosure.

It is therefore essential that information which is to be withheld is and remains subject to strict confidentiality obligations and is not leaked. If the information has been leaked, even in breach of a duty of confidentiality, it is no longer confidential, and disclosure of the information to PNGX will be required.

Disclosure may also be required if PNGX forms the view that the information has ceased to be confidential. In any event, information will have to be disclosed if a reasonable person would expect it to be disclosed, regardless of the fact that it is confidential and falls within any of the categories in paragraph (c) (e.g. it is a trade secret or relates to an incomplete proposal).

b) Awareness of information

Under PNGX Listing Rule 19.12, the Company becomes aware of information if a director or executive officer of the Company has, or ought reasonably to have, come into possession of information in the course of the performance of their duties as a director or executive officer of the Company.

That is, the disclosure obligation applies not only to information of which the directors or executive officers are actually aware, but also information of which those persons ought reasonably to have been aware. Accordingly, whenever a director or executive officer is in possession of information which may have a material effect on the price or value of the Company's shares, it is critical that the information is immediately communicated in accordance with this Disclosure Policy.

c) Materiality of information

For the purpose of Listing Rule 3.1, a reasonable person will be taken to expect particular information to have a material effect on the price or value of any of the Company's securities if the information would, or would be likely to, influence persons who commonly invest in such securities in deciding whether to acquire or dispose of the securities.

5. Market Disclosure (continued)

d) Appointment of an Authorised Officer

The Company has appointed the Company Secretary as the officer who has primary responsibility for administration of the Company's Disclosure Policy.

The Company Secretary's responsibilities include:

- making sure that the Company complies with its continuous disclosure obligation, and monitoring that compliance;
- (ii) overseeing and coordinating disclosure of information to PNGX, analysts, brokers, shareholders, the media and the public; and
- (iii) educating directors and employees on this Disclosure Policy and raising awareness of the principles underlying continuous disclosure.
- (iv) Contravention and Liability

Contravention

The Company will contravene its continuous disclosure obligation if it fails to notify PNGX of information required by Listing Rule 3.1 to be disclosed.

Liability

If the Company contravenes its continuous disclosure obligations, it may face criminal and civil liability under the Securities Act.

The Company's officers (including its directors and employees) and advisers who are involved in a contravention by the Company may also face criminal and civil liability.

Similarly, directors, officers and advisers may be criminally liable under the Criminal Code if they aid or abet, or are in any way knowingly concerned in, the Company's contravention.

Enforcement

The court has the power under the Securities Act to order the Company and its directors to comply with the Listing Rules, on the application of PNGX, the Securities Commission or an aggrieved person (for example, a shareholder).

Commission

The Securities Commission and PNGX jointly administer the continuous disclosure regime for listed companies in PNG. PNGX is responsible for administering the Listing Rules while the Securities Commission is responsible for enforcing the Securities Act. PNGX is required to notify the Securities Commission where it believes that there is an actual or anticipated serious contravention of the Listing Rules.

Unwanted publicity

Contravention of its continuous disclosure obligation may also lead to unwanted negative publicity for the Company.

Confidential information

Any information which is not confidential does not qualify for the exceptions described in paragraph 5 a). Information may also need to be disclosed if PNGX has formed the view that confidentiality has been lost.

PNGX will normally consult first with the Company if it has concerns about loss of confidentiality, which may be prompted by otherwise unexplained share price movements or by reference to media or analyst reports with significant, credible and reasonably specific information.

Listing Rules

In addition to complying with Listing Rule 3.1, the Company also needs to comply with other disclosure requirements contained in the PNGX Listing Rules.

Financial Statements

Contents

Directors' Report	14
Directors' Declaration	14
Independent Audit Report	15
Statement of Comprehensive Income	19
Statement of Financial Position	19
Statement of Changes in Equity	20
Statement of Cash Flows	20
Notes to and Forming Part of the Financial Statement	21
Corporate Directory	33

1997, the directors report as follows:

The

directors of Kina Asset Management Limited

(the Company) submit herewith the annual financial report

of the Company and the Group including the financial

statements for the financial year ended 31 December 2020.

In order to comply with the provisions of the Companies Act

The names, particulars and other office holdings of the

directors and office holders of the Company as at the end of

Sydney George Yates

Executive director

Gregory Frank Taylor

Non - executive director

Monica Salter

Non - executive director

Company Secretary

The Company secretary is Sydney George Yates.

Review of operations

During the period, the Holding Company reported a net profit of K126,753 (2019: profit of K1,572,965) after income tax expense of K86,870 (2019: income tax expense of K45,805) while the Group reported a net profit of K3,318,873 (2019: Profit of K14,437,475) after income tax expense of K153,212 (2019: income tax expense of K13,210).

Changes in state of affairs

During the financial year there was no significant change in the principal activities or state of affairs of the company other than that referred to in the financial statements or notes thereto.

Change in accounting policies

No changes in accounting policies occurred during the financial year, except for the application of new and revised IFRS that were in effect for the period ended 31 December 2020 as disclosed in Note 2.

Dividends

No dividend was declared during the full year ended 31 December 2020. A dividend of K1.466.087 was declared and paid on 23 October 2019 for the year ended 31 December 2019.

Directors' remuneration

Remuneration paid to the directors is disclosed in note 16 to the financial statements. The total remuneration paid to all directors during the period was K234,000 (2019: K225,030) and consisted of fixed directors' fees.

Remuneration above K100,000 per annum

Nil.

Donations

No donations were made during the current period by the Company and the Group (2019: Nil).

Independent audit report

The financial statements have been audited by Deloitte Touche Tohmatsu and should be read in conjunction with the independent audit report on pages 15 - 18. Details of auditor remuneration is disclosed in note 18 to the financial statements.

Subsequent events

There has not been any matter or circumstance, other than that referred to in the financial statements or notes thereto, that has arisen since the end of the financial year, that has significantly affected, or may significantly affect, the operations of the Company and the Group, the results of those operations, or the state of affairs of the Company and the Group in future financial years.

Signed in accordance with a resolution of the directors.

On behalf of the Directors

Sydney George Yates, OBE

Director

Gregory Frank Taylor, AO

Director

Port Moresby, 11 March 2021

Directors' Declaration

The directors declare that:

- (a) in the directors' opinion, there are reasonable grounds to believe that the Company and the Group will be able to pay its debts as and when they become due and payable.
- (b) in the directors' opinion, the attached financial statements and notes thereto are in accordance with the Companies Act 1997, including compliance with generally accepted accounting practice in Papua New Guinea and giving a true and fair view of the financial position and performance of the Company and the Group.

Signed in accordance with a resolution of the directors.

On behalf of the Directors

Sydney George Yates, OBE

Director

Gregory Frank Taylor, AO

Director

Port Moresby, 11 March 2021

15

Deloitte.

Deloitte Touche Tohmatsu Deloitte Haus, Level 9 MacGregor Street Port Moresby PO Box 1275 Port Moresby National Capital District Papua New Guinea

Tel: +675 308 7000 Fax: +675 308 7001 www.deloitte.com/pg

Independent Auditor's Report to the members of Kina Asset Management Limited

Report on the Audit of the Financial Report

Opinion

We have audited the financial report of Kina Asset Management Limited (the "Company") and its subsidiary (the "Group") which comprises the statement of financial position as at 31 December 2020, the statement of comprehensive income, the statement of changes in equity and the statement of cash flows for the year then ended, and notes to the financial statements, including a summary of significant accounting policies and other explanatory information and directors' declaration.

In our opinion, the accompanying financial report presents fairly, in all material respects, the financial position of the Company and the Group as at 31 December 2020, and their financial performance and cash flows for the year then ended in accordance with International Financial Reporting Standards and *Companies Act 1997 (amended 2014)*.

Basis for Opinion

We conducted our audit in accordance with the International Standards on Auditing. Our responsibilities under those standards are further described in the *Auditor's Responsibilities for the Audit of the Financial Report* section of our report.

We are independent of the Group in accordance with the auditor independence requirements of the International Ethics Standards Board for Accountants' *Code of Ethics for Professional Accountants* (the IESBA Code) that are relevant to our audit of the financial report. We have also fulfilled our other ethical responsibilities in accordance with the IESBA Code.

We believe that the audit evidence we have obtained is sufficient and appropriate to provide a basis for our opinion.

Key Audit Matters

Key audit matters are those matters that, in our professional judgement, were of most significance in our audit of the financial report for the current period. These matters were addressed in the context of our audit of the financial report as a whole, and in forming our opinion thereon, and we do not provide a separate opinion on these matters.

Key Audit Matter	How the scope of our audit responded to the Key Audit Matter
Financial Assets - K70 Million	
Refer to Note 8.	Our procedures included, but were not limited to:
The financial assets of the Group comprise of equity instruments (K68.2 million) measured at fair value through profit or loss	 Obtaining an understanding of the Group's procedures and key controls around the acquisition, disposal and valuation of

Deloitte.

Key Audit Matter

How the scope of our audit responded to the Key Audit Matter

and Papua New Guinea Government inscribed stock (K1.8 million) measured at amortized cost.

The financial instruments form 90% of the total assets of the group.

Judgement was required in assessing the discount amortization computation using the effective interest method to calculate the amortized cost and the carrying value of the government inscribed stock and the fair valuation of equity instruments.

financial assets as part of our assessment of the significant risks.

- Obtaining direct confirmations from the share registries and custodians of the investments to confirm the ownership of the financial assets.
- Obtaining closing prices of the equity instruments from the respective market sources to verify the pricing of the equity instruments.
- Evaluating the amortization computation and carrying value of the government inscribed stock by recomputing the amortization calculation using the effective interest method.
- Assessing the appropriateness of the disclosures in the Notes to the financial statements.

Other Information

The directors are responsible for the other information. The other information comprises the Directors' Report, Chairman's Report, Corporate Governance and Shareholder Information for the year ended 31 December 2020 but does not include the financial report and our auditors' report thereon.

Our opinion on the financial report does not cover the other information and we do not express any form of assurance conclusion thereon.

In connection with our audit of the financial report, our responsibility is to read the other information and, in doing so, consider whether the other information is materially inconsistent with the financial report or our knowledge obtained in the audit, or otherwise appears to be materially misstated.

If, based on the work we have performed, we conclude that there is a material misstatement of this other information, we are required to report that fact. We have nothing to report in this regard.

Responsibilities of the directors for the Financial Report

The directors of the Company are responsible for the preparation of the financial report in accordance with International Financial Reporting Standards and the *Companies Act 1997 (amended 2014)* and for such internal control as the directors determine is necessary to enable the preparation of the financial report that is free from material misstatement, whether due to fraud or error.

In preparing the financial report, the directors are responsible for assessing the ability of the Group to continue as a going concern, disclosing, as applicable, matters related to going concern and using the going concern basis of accounting unless the directors either intend to liquidate the Group or to cease operations, or has no realistic alternative but to do so.

Auditor's Responsibilities for the Audit of the Financial Report

Our objectives are to obtain reasonable assurance about whether the financial report as a whole is free from material misstatement, whether due to fraud or error, and to issue an auditor's report that includes our opinion.

Deloitte.

Reasonable assurance is a high level of assurance, but is not a guarantee that an audit conducted in accordance with International Standards on Auditing will always detect a material misstatement when it exists. Misstatements can arise from fraud or error and are considered material if, individually or in the aggregate, they could reasonably be expected to influence the economic decisions of users taken on the basis of this financial report.

As part of an audit in accordance with International Standards on Auditing, we exercise professional judgement and maintain professional scepticism throughout the audit. We also:

- Identify and assess the risks of material misstatement of the financial report, whether due to fraud or error, design and perform audit procedures responsive to those risks, and obtain audit evidence that is sufficient and appropriate to provide a basis for our opinion. The risk of not detecting a material misstatement resulting from fraud is higher than for one resulting from error, as fraud may involve collusion, forgery, intentional omissions, misrepresentations, or the override of internal control.
- · Obtain an understanding of internal control relevant to the audit in order to design audit procedures that are appropriate in the circumstances, but not for the purpose of expressing an opinion on the effectiveness of the Group's internal control.
- Evaluate the appropriateness of accounting policies used and the reasonableness of accounting estimates and related disclosures made by the directors.
- Conclude on the appropriateness of the directors' use of the going concern basis of accounting and, based on the audit evidence obtained, whether a material uncertainty exists related to events or conditions that may cast significant doubt on the Group's ability to continue as a going concern. If we conclude that a material uncertainty exists, we are required to draw attention in our auditor's report to the related disclosures in the financial report or, if such disclosures are inadequate, to modify our opinion. Our conclusions are based on the audit evidence obtained up to the date of our auditor's report. However, future events or conditions may cause the Group to cease to continue as a going concern.
- Evaluate the overall presentation, structure and content of the financial report, including the disclosures, and whether the financial report represents the underlying transactions and events in a manner that achieves fair presentation.

We communicate with the directors regarding, among other matters, the planned scope and timing of the audit and significant audit findings, including any significant deficiencies in internal control that we identify during our audit.

From the matters communicated with the directors, we determine those matters that were of most significance in the audit of the financial report of the current period and are therefore the key audit matters. We describe these matters in our auditor's report unless law or regulation precludes public disclosure about the matter or when, in extremely rare circumstances, we determine that a matter should not be communicated in our report because the adverse consequences of doing so would reasonably be expected to outweigh the public interest benefits of such communication.

Deloitte.

Report on Other Legal and Regulatory Requirements

Priotle Tombe Tolet

In accordance with section 200 of the Companies Act 1997 (amended 2014), in our opinion:

- (i) We obtained all information and explanations that were required; and
- (ii) Proper accounting records have been kept by the Group for the year ended 31 December 2020

We have no interest in the Group or any other relationship, other than that of the auditor of the Group.

DELOITTE TOUCHE TOHMATSU

Helen Hamilton-James

Partner

Chartered Accountants

Port Moresby, 11 March 2021

		Consol	idated	Comp	any
		2020	2019	2020	2019
	Note	K	K	K	K
Revenue	3(a)	4,013,847	4,686,816	1,101,868	2,499,363
Changes in fair value of financial assets	8	321,282	11,034,403	-	-
Exchange gain/(loss) on cash and cash equivalents	12	545,087	112,963	-	
Total income		4,880,216	15,834,181	1,101,868	2,499,363
Directors' fees	16	(234,000)	(225,030)	(234,000)	(225,030)
Insurance		(44,313)	(36,830)	(44,313)	(36,830)
Management fees	17	(506,685)	(489,703)	-	-
Share registry fees		(160,097)	(181,510)	(160,097)	(181,510)
Other operating expenses	3(b)	(463,034)	(450,424)	(449,834)	(437,224)
Profit before tax		3,472,085	14,450,685	213,623	1,618,769
Income tax expense	6	(153,212)	(13,210)	(86,870)	(45,805)
Net Profit/(loss) for the year		3,318,873	14,437,475	126,753	1,572,965
Other comprehensive income		-	-	-	-
Total comprehensive income for the year		3,318,873	14,437,475	126,753	1,572,965
Earnings per share					
Basic (toea per share)	9	0.1	0.3		
Diluted (toea per share)	9	0.1	0.3		

Notes to the financial statements are included on pages 21 to 31.

Statements of Financial Position

as at 31 December 2020

		Consolida	ted	Compan	у
		2020	2019	2020	2019
	Note	K	K	K	K
Assets					
Cash and cash equivalents	12	7,575,720	6,124,373	540,922	54,908
Current tax receivables		413,402	342,847	200,185	161,879
Other receivables	4	429,016	431,616	264,852	319,837
Financial assets					
Fair value through profit or loss	8	68,184,082	66,230,402	-	-
Amortised cost	8	1,839,208	1,821,750	-	-
Investment in subsidiary company	11	-	-	1	1
Due from related parties	17	-	-	48,431,755	48,478,884
Deferred tax assets	6	82,304	158,235	-	
Total assets		78,523,733	75,109,223	49,437,715	49,015,509
Liabilities					
Other payables	7	182,130	423,893	76,848	128,384
Current tax liabilities		-	-	-	-
Deferred tax liabilities	6	43,070	53,226	10,628	11,195
Total liabilities		225,200	477,119	87,476	139,579
Net assets		78,298,533	74,632,104	49,350,239	48,875,930
Equity					
Fully paid ordinary shares	5	49,467,860	49,120,304	49,467,860	49,120,304
Accumulated gain/(loss)		28,830,673	25,511,800	(117,621)	(244,374)
Total equity		78,298,533	74,632,104	49,350,239	48,875,930

Notes to the financial statements are included on pages 21 to 31.

	Fully paid ordinary shares	Accumulated gain/loss	Total
	K	K	K
Consolidated			
Balance at 1 January 2019	48,818,301	12,540,411	61,358,712
Transactions with owners			
Issued shares (note 5)	302,003	-	302,003
Dividend	-	(1,466,087)	(1,466,087)
Profit for the year	302,003	-	302,003
Balance at 31 December 2019	49,120,304	25,511,800	74,632,104
Balance at 1 January 2020	49,120,304	25,511,800	74,632,104
Transactions with owners			
Issued shares (note 5)	347,556	-	347,556
Dividend	-	-	-
Profit/(loss) for the year	-	3,318,873	3,318,873
Balance at 31 December 2020	49,467,860	28,830,673	78,298,533
Company			
Balance at 1 January 2019	48,818,301	(351,253)	48,467,048
Transactions with owners			
Issued shares (note 5)	302,003	-	302,003
Dividend	-	(1,466,087)	(1,466,087)
Profit for the year	-	1,572,965	1,572,965
Balance at 31 December 2019	49,120,304	(244,374)	48,875,930
Balance at 1 January 2020	49,120,304	(244,374)	48,875,930
Transactions with owners			
Issued shares (note 5)	347,556	-	347,556
Dividend	-	-	-
Profit for the year	-	126,753	126,753
Balance at 31 December 2020	49,467,860	(117,621)	49,350,239

Notes to the financial statements are included on pages 21 to 31.

Statements of Cash Flows

for the financial year ended 31 December 2020

		Consol	idated	Comp	oany
		2020	2019	2020	2019
	Vote	K	K	K	K
Cash flows from operating Activities					_
Dividend, interest and other					
Income receipts		3,977,874	4,883,148	-	1,466,087
Purchase of shares		(6,515,845)	(6,488,856)	-	-
Sale of shares		5,036,026	2,182,502	-	-
Payments to suppliers		(1,591,795)	(1,832,288)	(627,008)	(1,136,495)
Tax credits			-	-	-
Tax paid		-	-	-	-
Net cash provided by operating activities		906,260	(1,255,494)	(627,008)	329,592
Cash flows from financing activities					
Dividend paid	19		(1,164,084)	-	(1,164,084)
Amounts received from related parties		-	-	1,113,022	757,191
Net cash used in financing activities		-	(1,164,084)	1,113,022	(406,893)
Net increase / (decrease) in cash and cash equivalents		906,260	(2,419,577)	486,014	(77,301)
Cash and cash equivalents at the beginning of the					
financial year		6,124,373	8,543,950	54,908	132,209
Effect of foreign exchange rate changes		545,087	-	-	-
Cash and cash equivalents at the end of the					
financial year	12	7,575,720	6,124,373	540,922	54,908

for the financial year ended 31 December 2020

1. General information

Kina Asset Management Limited (the Company) and its subsidiary Kina Asset Management No. 1 Limited (the Group) are investment companies incorporated as limited liability companies in Papua New Guinea.

2. Significant accounting policies

Statement of compliance

The financial statements of Kina Asset Management Limited and its subsidiary (the Group) have been prepared in accordance with International Financial Reporting Standards and the requirements of the Papua New Guinea Companies Act 1997.

Application of new and amended International Financial Reporting Standards

A number of new or amended standards became applicable for the current reporting period.

Interest Rate Benchmark Reform (Amendments to IFRS 9, IAS 39 and IFRS 7)

The amendments in Interest Rate Benchmark Reform (Amendments to IFRS 9, IAS 39 and IFRS 7) clarify that entities would continue to apply certain hedge accounting requirements assuming that the interest rate benchmark on which the hedged cash flows and cash flows from the hedging instrument are based will not be altered as a result of interest rate benchmark reform. The amendment is effective for annual periods beginning on or after 1 January 2020.

IAS 8 "Accounting Policies, Changes in Accounting Estimates and Errors"

The definition of material in IAS 8 has been replaced by a reference to the definition of material in IAS 1. In addition, the IASB amended other Standards and the Conceptual Framework that contain a definition of material or refer to the term 'material' to ensure consistency. The amendments are intended to make the definition of material in IAS 1 easier to understand and are not intended to alter the underlying concept of materiality in IFRS Standards. The concept of 'obscuring' material information with immaterial information has been included as part of the new definition.

The threshold for materiality influencing users has been changed from 'could influence' to 'could reasonably be expected to influence'.

The amendment is effective for annual reporting periods beginning on or after January 1, 2020. The directors of the Company have assessed that the application of the amendments do not have a material impact on the Group's consolidated financial statements as at the year ended 31 December 2020.

Basis of preparation

The financial report has been prepared on the basis of historical cost, except for certain financial assets measured at fair value. Cost is based on the fair values of the consideration given in exchange for assets. All amounts are presented in Papua New Guinea kina, unless otherwise noted.

The following significant accounting policies have been adopted in the preparation and presentation of the financial report:

(a) Basis of consolidation

The consolidated financial statements incorporate the financial statements of the Company and entities controlled by the Company (its subsidiary) (referred to as 'the Group' in these financial statements). Control is achieved when the group is exposed to, or has rights to, variable returns from its investments with the entity and has the ability to affect those returns through its power to direct activities of the entity. Where necessary, adjustments are made to the financial statements of the subsidiary to bring their accounting policies into line with those used by other members of the Group.

All intra-group transactions, balances, income and expenses are eliminated in full on consolidation.

(b) Cash and cash equivalents

Cash comprises cash on hand and demand deposits. Cash equivalents are short-term, highly liquid investments that are readily convertible to known amounts of cash and which are subject to an insignificant risk of changes in value.

(c) Financial assets

Investments are recognised and derecognised on trade date where the purchase or sale of an investment is under a contract whose terms require delivery of the investment within the timeframe established by the market concerned, and are initially measured at fair value, net of transaction costs except for those financial assets classified as at fair value through profit or loss which are initially measured at fair value.

2. Significant accounting policies (continued)

for the financial year ended 31 December 2020

(c) Financial assets (continued)

Financial assets are classified into the following specified categories: financial assets 'at fair value through profit or loss', 'fair value through other comprehensive income', and 'amortised cost'. The classification depends on the business model in which the asset is held and the contractual cashflow characteristics and is determined at the time of initial recognition. Financial assets are largely financial assets at fair value through profit or loss. Financial assets are classified as financial assets at fair value through profit or loss where the financial asset:

- (i) has been acquired principally for the purpose of selling in the near future;
- (ii) is a part of an identified portfolio of financial instruments that the Group manages together and has a recent actual pattern of short-term profit-taking; or
- (iii) is a derivative that is not designated and effective as a hedging instrument.

Financial assets at fair value through profit or loss are stated at fair value, with any resultant gain or loss recognised in profit or loss.

Financial assets classified as amortised cost are measured at amortised cost using the effective interest rate. The business model is to hold these assets and collect cash flows until their maturity date.

Impairment of financial assets

In relation to the impairment of financial assets, IFRS 9 requires an expected credit loss model as opposed to an incurred credit loss model under IAS 39. The expected credit loss model requires the Group to account for expected credit losses and changes in those expected credit losses at each reporting date to reflect changes in credit risk since initial recognition of the financial assets. In other words, it is no longer necessary for a credit event to have occurred before credit losses are recognised. Specifically, IFRS 9 requires the Group to recognise a loss allowance for expected credit losses on: (1) Debt investments measured subsequently at amortised cost or at FVTOCI; (2) Lease receivables; (3) Trade receivables and contract assets; and (4) Financial guarantee contracts to which the impairment requirements of IFRS 9 apply.

In particular, IFRS 9 requires the Group to measure the loss allowance for a financial instrument at an amount equal to the lifetime expected credit losses (ECL) if the credit risk on that financial instrument has increased significantly since initial recognition, or if the financial instrument is a purchased or originated credit-impaired financial asset. However, if the credit risk on a financial instrument has not increased significantly since initial recognition (except for a purchased or originated credit-impaired financial asset), the Group is required to measure the loss allowance for that financial instrument at an amount equal to 12-months ECL. IFRS 9 also requires a simplified approach for measuring the loss allowance at an amount equal to lifetime ECL for trade receivables, contract assets and lease receivables in certain circumstances.

Investments in PNG Government Debt instruments measured at amortised cost are subject to impairment.

Financial liabilities

Financial liabilities are classified as either financial liabilities 'at fair value through profit or loss' or other financial liabilities.

Other financial liabilities

Other financial liabilities, including borrowings, are initially measured at fair value, net of transaction costs.

Other financial liabilities are subsequently measured at amortised cost using the effective interest method, with interest expense recognised on an effective interest rate method.

(d) Foreign currency

The individual financial statements of the Group are presented in the currency of the primary economic environment in which the entity operates (its functional currency). For the purpose of the financial statements, the functional currency is Papua New Guinea Kina ("PNG Kina").

Financial assets and liabilities denominated in foreign currencies are translated to PNG Kina at the reporting date using the closing exchange rates. Transactions denominated in foreign currencies are translated to PNG Kina using the exchange rates ruling on the date of the transactions. Foreign exchange movements for financial assets held at fair value through profit or loss are included as part of the changes in fair value of financial assets line in the statements of comprehensive income, and further detailed in note 8.

(e) Income tax

Current tax

Current tax is calculated by reference to the amount of income taxes payable or recoverable in respect of the taxable profit or tax loss for the period. It is calculated using tax rates and tax laws that have been enacted or substantively enacted by reporting date. Current tax for current and prior periods is recognised as a liability (or asset) to the extent that it is unpaid (or refundable).

Withholding taxes deducted at source in relation to dividend and interest income, which are recoverable against taxes to be paid by the company, are presented as other receivables in the statement of financial position.

for the financial year ended 31 December 2020

2. Significant accounting policies (continued)

Deferred tax

Deferred tax is accounted for using the balance sheet liability method. Temporary differences are differences between the tax base of an asset or liability and its carrying amount in the balance sheet. The tax base of an asset or liability is the amount attributed to that asset or liability for tax purposes.

In principle, deferred tax liabilities are recognised for all taxable temporary differences. Deferred tax assets are recognised to the extent that it is probable that sufficient taxable amounts will be available against which deductible temporary differences or unused tax losses and tax offsets can be utilised. However, deferred tax assets and liabilities are not recognised if the temporary differences giving rise to them arise from the initial recognition of assets and liabilities (other than as a result of a business combination) which affects neither taxable income nor accounting profit.

Deferred tax assets and liabilities are measured at the tax rates that are expected to apply to the period(s) when the asset and liability giving rise to them are realised or settled, based on tax rates (and tax laws) that have been enacted or substantively enacted by reporting date. The measurement of deferred tax liabilities and assets reflects the tax consequences that would follow from the manner in which the Group expects, at the reporting date, to recover or settle the carrying amount of its assets and liabilities.

Deferred tax assets and liabilities are offset when they relate to income taxes levied by the same taxation authority and the Company/Group intends to settle its current tax assets and liabilities on a net basis.

Current and deferred tax for the period

Current and deferred tax is recognised as an expense or income in the income statement, except when it relates to items credited or debited directly to equity, in which case the deferred tax is also recognised directly in equity.

(f) Revenue recognition

Changes in fair value of investments are recognised as income in the profit and loss in the period in which they occur.

Gain or loss on sale of securities are determined as the difference between consideration received and the carrying value at date of disposal.

Management fees are charged for management services provided by the holding company to the subsidiary and are based on expenses incurred by the company, and are charged through an intercompany account. These accounts are unsecured, non-interest bearing and are receivable on demand. The amounts are recognised when it is probable that the economic benefits will flow to the company and the amount can be reliably measured. Management fee is recognised as income in the period in which they occur.

Dividend and interest revenue

Dividend revenue from investments is recognised when the shareholder's right to receive payment has been established. Interest income from a financial asset is recognised when it is probable that the economic benefits will flow to the Group and the amount of income can be measured reliably. Interest income is accrued on a time basis, by reference to the principal outstanding and at the effective interest rate applicable, which is the rate that exactly discounts estimated future cash receipts through the expected life of the financial asset to that asset's net carrying amount on initial recognition.

(g) Goods and service tax

Revenues, expenses and assets are recognised net of the amount of goods and services tax (GST), except:

- (i) where the amount of GST incurred is not recoverable from the taxation authority, it is recognised as part of the cost of acquisition of an asset or as part of an item of expense; or
- (ii) for receivables and payables which are recognised inclusive of GST.

The net amount of GST recoverable from, or payable to, the taxation authority is included as part of receivables or payables. Cash flows are included in the cash flow statement on a gross basis.

(h) Provisions

Provisions are recognised when the Group has a present obligation (legal or constructive) as a result of a past event, it is probable that the Group will be required to settle the obligation, and a reliable estimate can be made of the amount of the obligation. The amount recognised as a provision is the best estimate of the consideration required to settle the present obligation at reporting date, taking into account the risks and uncertainties surrounding the obligation. Where a provision is measured using the cash flows estimated to settle the present obligation, its carrying amount is the present value of those cash flows.

(i) Critical accounting estimates and judgements

The preparation of financial statements in conformity with IFRS requires the use of certain critical accounting estimates. It also requires management to exercise its judgement in the process of applying the Company's accounting policies. Although these estimates are based on management's best knowledge of current events and conditions, actual results could differ from these estimates.

No significant estimates or judgements have been required in applying accounting policies which may have a material impact on the Company's net assets.

		Consolid	ated	Compan	у
		2020	2019	2020	2019
		K	K	K	K
3.	Revenue				
	(a) Revenue				
	Interest income	252,019	332,106	-	-
	Dividend income	3,472,837	4,094,258	1	1,466,087
	Gain on sale of investment securities	253,018	260,452	-	-
	Subsidiary management fees	-	-	1,065,894	1,033,276
	Other Income	35,973	-	35,973	-
		4,013,847	4,686,816	1,101,868	2,499,363
	(b) Other operating expenses				
	Professional fees	322,363	275,730	309,163	262,530
	Audit fees	55,000	55,000	55,000	55,000
	Listing fees	41,336	32,969	41,336	32,969
	Printing	16,831	29,659	16,831	29,659
	Advertising	1,568	4,564	1,568	4,564
	Travel and accommodation	18,116	42,770	18,116	42,770
	Bank charges	4,308	4,042	4,308	4,042
	Meeting and Venue Hire	200	3,864	200	3,864
	Accounting Software Fees	3,312	1,828	3,312	1,828
		463,034	450,424	449,834	437,224
4.	Other receivables				
	Dividend receivable	224,655	228,097	-	-
	Withholding taxes recoverable	152,575	152,575	152,575	177,093
	Other receivables	51,786	50,944	112,277	112,277
		429,016	431,616	264,852	319,837

Share capital	Consolid	Consolidated		Company		
	Number of shares	Cost	Number of shares	Cost		
Fully paid ordinary shares: 2019						
Beginning	48,869,555	48,818,301	48,869,555	48,818,301		
Issued shares:	317,566	302,003	317,566	302,003		
Ending	49,187,121	49,120,304	49,187,121	49,120,304		
Fully paid ordinary shares: 2020						
Beginning	49,187,121	49,120,304	49,187,121	49,120,304		
Issued shares:	244,758	347,556	244,758	347,556		
Ending	49,431,879	49,467,860	49,431,879	49,467,860		

Fully paid ordinary shares carry one vote per share and the right to dividends.

In 2020, the company issued an additional 244,758 shares for K347,556 via the Dividend Reinvestment Plan (DRP) as a result of existing and certain former shareholders unclaimed dividends since 2010.

for the financial year ended 31 December 2020

6.	Income taxes	Conso	lidated	Com	pany
	Income tax recognised in profit or loss	2020	2019	2020	2019
	(a) Tax expense/(credit) comprises:	K	K	K	K
	Current tax expense	87,435	45,371	87,435	45,371
	Deferred tax	65,777	(59,370)	(565)	434
	Prior year over provision	-	-	-	-
	Dividend WHT relating to foreign dividends received	-	27,209	-	-
	Total tax expense/(credit)	153,212	13,210	86,870	45,805

(b) The prima facie income tax expense on pre-tax accounting profit/(loss) reconciles to the income tax expense in the financial statements as follows:

Profit before tax

3,472,085

14,450,685

213,624

1,618,769

Income tax expense calculated at 30%

1,041,626

4,335,206

64,087

485,631

Prior year over provision

 Prior year over provision
 -</t

c) Deferred tax balances

Deferred tax assets comprise:				
Accrued liabilities	82,304	158,235	23,054	31,629
	82,304	158,235	23,054	31,629
Deferred tax liabilities comprise:				
Prepaid insurance	6,017	4,869	6,018	4,869
Accounts receivable	-	-	27,664	37,954
Interest and other receivable	37,053	48,357	-	-
	43,070	53,226	33,682	42,823
Net deferred tax assets / (liabilities)	39,234	105,009	(10,628)	(11,195)
Presented as:				
Net deferred tax asset	82,304	158,235	23,054	31,629
Net deferred tax liability	(43,070)	(53,226)	(33,682)	(42,823)
	39,234	105,009	(10,628)	(11,195)

		Consolidate	d	Company	
		2020	2019	2020	2019
		K	K	K	K
7.	Other payables				
	Other payables	-	4,918	-	4,918
	Accrued expenses	182,130	400,937	76,848	105,428
	Group Tax Payable	-	18,038	-	18,038
		182,130	423,893	76,848	128,384

^{*}Tax effect of non-assessable income includes the dividend receivable, fair value gain/(loss) on investments, dividend rebate, foreign currency exchange gain/(loss) and gain/(loss) on sale of investments.

The tax rate used in the above reconciliation is the corporate tax rate of 30% payable by Papua New Guinea corporate entities on taxable profits under Papua New Guinea tax law. Refer Significant Accounting Polices in Note 2(e).

for the financial year ended 31 December 2020

	Consol	idated	Company	
	2020	2019	2020	2019
	K	K	K	K
8. Financial assets				
Financial assets carried at fair value through profit or lo	oss:			
Listed securities	68,184,082	66,230,402	-	-
Movements:				
Balance at the beginning of the year	66,230,402	50,629,192	-	-
Purchases	6,515,845	6,488,856	-	-
Disposal	(4,883,447)	(1,922,049)	-	-
Changes in fair value and Exchange gain/(loss)*	321,282	11,034,403	-	
	68,184,082	66,230,402	-	-
*Changes in fair value and exchange gain/(loss) of K32 on KAMLs' equity holdings.	1,282 comprises unrealised	capital loss of K3,089,3	343 and foreign exchange gair	ns of 3,410,625
Held to maturity:				
Government Inscribed Stock	1,839,208	1,821,750	-	
	1,839,208	1,821,750	-	-

The application of IFRS 9 has not resulted in a material loss allowance being recognised in the period.

Detailed listing of Group's Financial assets carried at fair value through profit or loss as at:

31 December 2020		31	December 2019)	
Market price	No. of units	Market value	Market price	No. of units	Market value
12.00	1,250,134	15,001,608	11.78	1,388,818	16,372,056
1.70	2,146,337	3,648,773	1.60	2,146,337	3,434,139
2.43	2,000,000	4,851,752	3.55	840,000	2,984,975
0.50	697,691	348,846	0.81	701,191	567,965
10.00	186,642	1,866,420	17.29	176,642	3,054,268
61.19	45,000	2,753,369	58.74	40,000	2,349,630
-	-	-	58.74	18,000	1,057,334
52.21	45,000	2,349,461	57.79	40,000	2,311,472
7.12	550,500	3,917,305	7.58	630,500	4,781,755
36.82	100,000	3,681,941	35.56	101,359	3,604,252
763.29	7,750	5,915,485	657.67	8,500	5,590,174
8.03	425,000	3,413,747	8.44	455,000	3,841,402
13.34	65,000	867,251	10.68	60,000	641,068
73.39	12,500	917,453	52.23	7,000	365,609
86.66	7,500	649,933	68.57	5,000	342,833
26.25	60,000	1,575,202	30.91	40,000	1,236,346
17.28	45,000	777,493	20.65	15,000	309,802
-	-	-	38.73	20,000	774,624
30.97	30,000	929,111	36.51	15,000	547,699
30.86	55,000	1,697,439	34.10	15,000	511,567
6.73	1,443,513	9,715,893	5.96	1,443,513	8,605,995
48.39	68,317	3,305,602	43.11	68,317	2,945,436
		68 184 082			66,230,402
	12.00 1.70 2.43 0.50 10.00 61.19 - 52.21 7.12 36.82 763.29 8.03 13.34 73.39 86.66 26.25 17.28 - 30.97 30.86 6.73	Market price No. of units 12.00 1,250,134 1.70 2,146,337 2.43 2,000,000 0.50 697,691 10.00 186,642 61.19 45,000 - - 52.21 45,000 7.12 550,500 36.82 100,000 763.29 7,750 8.03 425,000 13.34 65,000 73.39 12,500 86.66 7,500 26.25 60,000 17.28 45,000 - - 30.97 30,000 30.86 55,000 6.73 1,443,513	Market price No. of units Market value 12.00 1,250,134 15,001,608 1.70 2,146,337 3,648,773 2.43 2,000,000 4,851,752 0.50 697,691 348,846 10.00 186,642 1,866,420 61.19 45,000 2,753,369 - - - 52.21 45,000 2,349,461 7.12 550,500 3,917,305 36.82 100,000 3,681,941 763.29 7,750 5,915,485 8.03 425,000 3,413,747 13.34 65,000 867,251 73.39 12,500 917,453 86.66 7,500 649,933 26.25 60,000 1,575,202 17.28 45,000 777,493 - - - 30.97 30,000 929,111 30.86 55,000 1,697,439 6.73 1,443,513 9,715,893	Market price No. of units Market value Market price 12.00 1,250,134 15,001,608 11.78 1.70 2,146,337 3,648,773 1.60 2.43 2,000,000 4,851,752 3.55 0.50 697,691 348,846 0.81 10.00 186,642 1,866,420 17.29 61.19 45,000 2,753,369 58.74 52.21 45,000 2,349,461 57.79 7.12 550,500 3,917,305 7.58 36.82 100,000 3,681,941 35.56 763.29 7,750 5,915,485 657.67 8.03 425,000 3,413,747 8.44 13.34 65,000 867,251 10.68 73.39 12,500 917,453 52.23 86.66 7,500 649,933 68.57 26.25 60,000 1,575,202 30.91 17.28 45,000 777,493 20.65 - -	Market price No. of units Market value Market price No. of units 12.00 1,250,134 15,001,608 11.78 1,388,818 1.70 2,146,337 3,648,773 1.60 2,146,337 2.43 2,000,000 4,851,752 3.55 840,000 0.50 697,691 348,846 0.81 701,191 10.00 186,642 1,866,420 17.29 176,642 61.19 45,000 2,753,369 58.74 40,000 - - - 58.74 18,000 52.21 45,000 2,349,461 57.79 40,000 7.12 550,500 3,917,305 7.58 630,500 36.82 100,000 3,681,941 35.56 101,359 763.29 7,750 5,915,485 657.67 8,500 8.03 425,000 3,413,747 8.44 455,000 13.34 65,000 867,251 10.68 60,000 73.39 12,500

Market value is determined from quoted prices in active markets, being the current last price at measurement date. Quoted shares on the Australian Stock Exchange have been translated at the year-end exchange rate (refer note 13(c).

Detailed listing of the Group's financial assets at amortised cost (Government Inscribed Stock) as at 31 December 2020 are as follows:

	Settlement				31 December 2020	31 December 2019
Serial Number	Date	Maturity Date	Coupon Rate	Face Value	Balance	Balance
S15052031	24/0ct/2014	15/May/2031	12.00%	500,000	420,710	417,445
S15052027	24/0ct/2014	15/May/2027	10.50%	500,000	439,143	432,857
S15052027	19/Dec/2014	15/May/2027	10.50%	500,000	468,778	465,043
S15082022	24/Jul/2015	18/Aug/2022	10.00%	500,000	510,660	506,405
				2,000,000	1,839,208	1,821,750

Government Inscribed Stock are investments carried at amortised cost. These investments are held within a business model to collect contractual cash flows and these cash flows consist solely of payments of principal and interest on the principal amount outstanding. The investments have maturity dates varying between 2022 to 2031.

for the financial year ended 31 December 2020

	Consoli	idated
	2020	2019
Earnings per share	Toea	Toea
Basic and diluted earnings per share		
Total basic earnings per share	0.07	0.30
Basic earnings per share	Consoli	dated
The earnings and weighted average number of ordinary shares used in the calculation of basic	2020	2019
earnings per share are as follows:	K	K
Net income used in the calculation of basic and diluted EPS	3,318,873	14,437,475
	2020	2019
	No.	No.
Weighted average number of ordinary shares for the purposes of basic and diluted earnings per share	49,124,392	49,120,304

10. Contingent liabilities and contingent assets

There are no contingent assets or liabilities at balance date that require disclosure in the financial statements

11.	Parent and subsidiary		Ownershi	p interest
	Name of entity	Country of incorporation	2020 %	2019 %
	Parent entity			
	Kina Asset Management Limited	Papua New Guinea		
	Subsidiary			
	Kina Asset Management No 1 Limited	Papua New Guinea	100	100

12. Cash and cash equivalents

For the purposes of the cash flow statement, cash and cash equivalents includes cash on hand and in banks and interest bearing deposits with original maturity of less than three months. Cash and cash equivalents at the end of the financial year as shown in the cash flow statement is reconciled to the related items in the statement of financial position as follows:

	Consolidated		Compar	ıy
	2020	2019	2020	2019
	K	K	K	K
Cash and cash equivalents	6,618,292	5,284,492	540,922	54,908
Interest bearing deposit	957,428	839,881	-	<u>-</u>
	7,575,720	6,124,373	540,922	54,908

Foreign exchange rate movement in the foreign currency denominated cash balances totalling the K545,087 as follows:

Bank of Qld 207,298 Credit Suisse 337,789

for the financial year ended 31 December 2020

13. Financial instruments

(a) Financial risk management objectives

Kina Funds Management Limited's finance function provides services to the business, co-ordinates access to domestic and international financial markets, monitors and manages the financial risks relating to the operations of the Group through internal risk reports which analyses exposures by degree and magnitude of risks. These risks include market risk (including currency risk, interest rate risk and price risk), credit risk and liquidity risk. The Group's activities expose it primarily to the financial risks of changes in foreign currency exchange rates and fair values.

(b) Significant accounting policies

Details of the significant accounting policies and methods adopted, including the criteria for recognition, the basis of measurement and the basis on which income and expenses are recognised, in respect of each class of financial asset, financial liability and equity instrument are disclosed in note 2 to the financial statements.

(c) Foreign currency risk management

The Group undertakes certain transactions denominated in foreign currencies, hence exposures to exchange rate fluctuations arise. Although there are no specific hedging activities, to mitigate any currency risks, this exposure is being monitored by management on an ongoing basis. The Group does not engage in any hedging activities. The exchange rates used for conversion at year end are AUD/Kina 0.3710 (2019: AUD/Kina 0.4193) The carrying amounts of the Group's foreign currency denominated monetary assets and monetary liabilities at the end of the reporting period are as follows:

	Assets	Liabilities
2020	K	K
Australian Dollar	54,321,279	
2019		
Australian Dollar	47.408.290	

Foreign currency sensitivity analysis

The Group is mainly exposed to the currency of the Australian Dollar.

The following table details the Group's sensitivity to a 10% increase and decrease in the Kina currency against the relevant foreign currencies. 10% is the sensitivity rate used when reporting foreign currency risk internally to key management personnel and represents management's assessment of the reasonably possible change in foreign exchange rates. The sensitivity analysis includes only outstanding foreign currency denominated monetary items and adjusts their translation at the period end for a 10% change in foreign currency rates. The sensitivity analysis includes listed shares and term deposits where the denomination of the investment is in a currency other than Kina. A number in brackets below indicates an increase in profit and other equity where the Kina weaken 10% against the relevant currency. For a 10% weakening of the Kina against the relevant currency, there would be a comparable impact on the profit and other equity.

	Australian Dollar Impact		
	10%	10%	
2020	increase	decrease	
Loss/(profit)	(4,938,298)	6,035,698	
2019			
Loss/(profit)	(4,581,206)	5,599,252	

(d) Credit risk and interest rate management

The Group maintains its cash and bank balances with financial institutions that have good credit standing. Interest rates are periodically monitored.

IFRS 9 requires the Group to measure the loss allowance for a financial instrument at an amount equal to the lifetime expected credit losses (ECL) if the credit risk on that financial instrument has increased significantly since initial recognition, or if the financial instrument is a purchased or originated credit-impaired financial asset. However, if the credit risk on a financial instrument has not increased significantly since initial recognition (except for a purchased or originated credit-impaired financial asset), the Group is required to measure the loss allowance for that financial instrument at an amount equal to 12-months ECL. IFRS 9 also requires a simplified approach for measuring the loss allowance at an amount equal to lifetime ECL for trade receivables, contract assets and lease receivables in certain circumstances.

Investments in PNG Government Debt instruments measured at amortised cost are subject to impairment, however, the application of IFRS 9 has not resulted in a material loss allowance being recognised in the period.

Standard and Poor's credit rating for Papua New Guinea stands at B- with stable outlook in 2020, Moody's credit rating for PNG was last set at B2 with stable outlook in 2019.

(e) Liquidity risk

The Group invests the majority of its assets in investments that are traded in an active market. The Group holds securities that are listed on the PNG's National Stock Exchange (PNGX) and the Australian Stock Exchange (ASX). Those securities listed on the ASX are considered readily realisable while those listed on the PNGX are not due to illiquidity of the market. Ultimate responsibility for liquidity risk management rests with the board of directors, which has built an appropriate liquidity risk management framework for the management of the Group short, medium and long-term funding and liquidity management requirements. The Group manages liquidity risk by maintaining adequate banking facilities.

(f) Other price risk

The Group is exposed to equity price risks arising from equity investments. The sensitivity analysis below has been determined based on the exposure to equity price risks at the end of the reporting period. If the equity prices had been 5% higher/lower net profit after tax for the year ended 31 December 2020 would increase/decrease by K2,671,919 (2019: K7,233,483).

for the financial year ended 31 December 2020

13. Financial instruments (continued)

(g) Fair value of financial instruments

The fair value of financial assets and financial liabilities with standard terms and conditions and traded on active liquid markets are determined with reference to quoted market prices. The fair value of listed equity securities at note 8, are based on quoted market prices at the end of the reporting period. These financial instruments are categorised as Level 1 within the fair value hierarchy.

The carrying amounts of financial assets and liabilities held at fair value through profit or loss as set out in the statement of financial position are carried at their fair values. The significant methods and assumptions used in estimating the fair values are stated in note 2.

There is no secondary market for the financial assets carried at amortised cost. Due to the absence of an observable market of these debt securities in Papua New Guinea, the amortised cost is considered to be an appropriate approximation for their fair values. The directors consider there is no material difference between the fair value and carrying value of these financial assets.

14. Segment reporting

The Group operates in one geographical region – Papua New Guinea. For management purposes, segment information determination is based on risk involved with domestic and international securities that are held by the fully owned subsidiary, Kina Asset Management No.1 Limited ("KAML1"). Kina Asset Management Limited ("KAML") information relates to results and financial position of the parent entity.

	Domestic	International	KAML1	KAML	Total after inter company adjustment
2020	K	K	K	K	K
Revenue	2,557,290	2,286,952	4,844,243	1,101,868	4,880,216
Expenses			(1,585,781)	(888,245)	(1,408,131)
Operating profit/(loss)			3,258,462	213,623	3,472,085
Income tax expense			(66,342)	(86,870)	(153,212)
Net profit/(loss)			3,192,120	126,753	3,318,873
Assets	28,931,418	49,603,106	78,534,524	49,460,770	78,523,733
Liabilities			(48,638,642)	(110,531)	(225,200)
Net assets			28,948,292	49,350,239	78,298,533
2019					
Revenue	6,901,433	9,193,201	15,834,181	2,499,363	15,834,181
Expenses			(1,536,179)	(880,594)	(1,383,496)
Operating profit			14,298,003	1,618,769	14,450,685
Income tax credit /(expense)			32,595	(45,805)	(13,210)
Net profit			14,330,597	1,572,965	14,437,475
Assets	30,309,517	44,357,966	74,667,482	49,047,138	75,109,223
Liabilities			(48,911,309)	(171,208)	(477,119)
Net assets			25,756,173	48,875,930	74,632,104

15. Capital commitments

There were no capital commitments at year end.

16. Directors and key management personnel compensation

Details of Directors Fees

The total remuneration paid to directors during the period was K234,000 (2019: K225,030) and consisted of fixed directors' fees, as follows:

	2020	2019
	K	K
Sir Rabbie Namaliu	72,000	72,000
Gregory Taylor	54,000	54,000
Sydney George Yates	54,000	54,000
Monica Salter	54,000	45,030
	234,000	225,030

(a) Equity interests in subsidiary

Details of the percentage of ordinary shares held in subsidiaries are disclosed in note 11 to the financial statements.

(b) Transactions with key management personnel

i. Key management personnel compensation

Details of key management personnel compensation are disclosed in note 16 to the financial statements. The Group does not have employees.

ii. Loans to key management personnel

There have been no loans to key management personnel of the Company or to their related entities.

iii. Transactions with key management personnel of the Company

During the financial year there were no transactions with key management personnel.

(c) Transactions with other related parties

Other related parties include:

 Sydney George Yates is a director of Credit Corporation Limited and owns Columbus Investments Limited which is a shareholder of Kina Asset Management Limited, Kina Securities Limited and Credit Corporation Limited.

During the year, Kina Asset Management No. 1 Limited purchased 1,160,000 shares of Kina Securities Limited worth K2,267,257.

Outstanding payable to Kina Funds Management Limited at year end was K47,532 (2019: K292,165). This balance arose from transactions between the Group and its related parties. Kina Funds Management Limited provided investment management services that are disclosed in the income statement.

A management fee of K506,685 (2019: K489,703) is paid to Kina Fund Management Limited for services rendered by the entity.

(d) Transactions between the Company and its subsidiary

During the year the holding company charged management fees of K1,065,894 (2019:K1,033,276) to its subsidiary. The management fee is charged by the holding company, based on expenses incurred by the company. Payment is made through the intercompany account. At 31 December 2020, the subsidiary owed the Company K48,431,755 (2019: K48,478,884). These accounts are unsecured, non-interest bearing and are receivable on demand.

(e) Equity interests held by key management personnel

- Sir Rabbie Langanai Namaliu: 67,321 shares held through Tobit Investments Limited (2019: 65,260).
- Gregory Frank Taylor: 45,225 shares held directly (2019: 45,225).
- Sydney George Yates: 3,509,821 shares held through Columbus Investment Limited (2019: 3,268,717).
- Monica Salter: 11,973,117 shares held through Monian Limited.

(f) Interest register

Name of Director	Name of Company	Position Held
Sir Rabbie Namaliu	Kina Asset Management No.1 Limited	Director/Chairman
on Habbio Hamana	Yandera Mining Limited	Director
	Tobit Investments Limited	Director/Chairman
	Kramer Ausenco	Director/Chairman
	RDN International Limited	Director/Chairman
	Bougainville Copper Limited	Director
	PNG Institute of Directors	Member
	Post Courier Limited	Director
	RH Foundation	Chairman
	YWAM Medical Ships	Director
	YWAM Medical Ships Programme	PNG Patron
	Richwell Limited	Director/Chairman
Syd Yates	Columbus Investments Limited	Director/Shareholder
	Community Volunteer Organisations – PNG Olympic Committee	Member
	PNG Rugby Union Inc.	Director
	Columbus Investments Limited (hold shares in PNG & Australian listed companies (Family company)	Director/Shareholder
	Kina Asset Management No.1 Limited	Director
	Credit Corporation Limited & Subsidiaries	Director
	Columbus Consulting Limited (Australian Family Company)	Owner
	S & B Yates Pty Limited (Family Superfund)	Director

30

for the financial year ended 31 December 2020

17. Related Party Transactions (continued)

(f) Interest register

Name of Director	Name of Company	Position Held
Greg Taylor	Kina Asset Management No.1 Limited	Director
	CSG Secretariat Pty Limited	Director
	TFG International Limited (Australia)	Director/Shareholder
Monica Salter	Kina Asset Management No.1 Limited	Director
	Monian Group of Companies	Director/Shareholder
	Raywhite Real Estate PNG & Gaming	Owner
	Port Moresby Rotary Club	Member
	Salvation Army Advisory Board	Member
	Soroptimist International Port Moresby	Member
	PNG Institute of Directors	Fellow
	Lavongai Equities Limited	Director

18. Remuneration of auditors

	Consolidated		Company	
	2020	2019	2020	2019
	K	K	K	K
Audit of the financial report	55,000	55,000	55,000	55,000
Other services	5,000	-	5,000	-
	60,000	55,000	60,000	55,000

The auditor of the Group is Deloitte Touche Tohmatsu.

19. Dividends

There were no dividends declared during the period. (2019: A dividend of K1,466,087 was declared and paid on 23 October 2019 for the year ended 31 December 2019 of which K302,003 was reinvested in the company, resulting in the issue of an additional 317,566 shares. The net cash amount paid out was K1,164,084).

20. Subsequent events

The Board of Directors declared a final dividend of 4 toea per share for the financial period ended 31 December 2020 on 11 March 2021.

21. Covid-19

In conjunction with our consideration of the impact of COVID-19, we have performed a going concern assessment as at the date of signing the financial statements. We have determined that as at this date KAML remains a going concern because it is a listed investment company with no debt and the only exposure it has as a result of COVID is the elevated level of market volatility related to some of its investments. Therefore, it continues to be appropriate to prepare the financial statements of KAML on the going concern basis in accordance with IAS 1 "Presentation of Financial Statements". We are not aware, as at the date of signing of the financial statements of a material uncertainty arising from COVID-19 that casts significant doubt on the ability of KAML to continue as a going concern.

a) Distribution of ordinary shares according to size as at 31 December 2020

Range	Number of holders	Number of Shares	% of Issued Capital
1 to 1000	1,419	853,109	1.73
1001 to 5000	872	1,572,331	3.18
5001 to 10000	105	732,865	1.48
10001 to 100000	85	2,198,293	4.45
100001 and Over	22	44,075,281	89.16
Total	2,503	49,431,879	100.00

b) The twenty largest shareholders of ordinary equity shares as at 31 December 2020 $\,$

Rank	Shareholders	Number of Shares	% of issued capital
1	MONIAN LIMITED	11,973,117	24.22
2	COMRADE TRUSTEE SERVICES LIMITED	5,426,027	10.98
3	CREDIT CORPORATION (PNG) LIMTED	4,255,463	8.61
4	KINA FUNDS MANAGEMENT LIMITED	3,594,723	7.27
5	COLUMBUS INVESTMENTS LIMITED	3,509,821	7.10
6	MOTOR VEHICLE INSURANCE LIMITED	3,500,000	7.08
7	PACIFIC MMI INSURANCE LIMITED	2,692,975	5.45
8	EAST NEW BRITAIN SAVINGS & LOAN SOCIETY LIMITED	1,500,000	3.03
9	CAPITAL LIFE INSURANCE COMPANY LIMITED	1,442,760	2.92
10	CAPITAL GENERAL INSURANCE COMPANY LIMITED	1,208,259	2.44
11	MINERAL RESOURCES DEVELOPMENT COMPANY LIMITED	1,000,000	2.02
12	CAPITAL NOMINEES LIMITED	994,105	2.01
13	GALE INVESTMENT LIMITED	500,000	1.01
14	MINERAL RESOURCES OK TEDI NO 2 LIMITED	500,000	1.01
15	MINERAL RESOURCES STAR MOUNTAIN LIMITED	500,000	1.01
16	COURTNEY JADE SALTER	380,588	0.77
17	NORMAN JOHN NIGHTINGALE + DARRIE PADIR NIGHTINGALE	254,400	0.51
18	PAPINDO TRADING COMPANY	250,000	0.51
19	MIDAL ENTERPRISES LIMITED	225,545	0.46
20	GEREA AOPI + DINA AOPI	131,753	0.27
Top 2	O Shareholders Total:	43,839,536	88.69
Rema	ining Holders Total:	5,592,343	11.31
Total:		49,431,879	100.00

32

33

Corporate Directory

Kina Asset Management Limited is a registered company under the Papua New Guinea Companies Act 1997 and is incorporated and domiciled in Papua New Guinea.

Registered Office Level 9, Kina Bank Haus

Douglas Street (PO Box 1141) Port Moresby

National Capital District Papua New Guinea

Directors Sir Rabbie Langanai Namaliu GCL,CSM, KCMG

Gregory Frank Taylor AO Sydney George Yates OBE

Monica Salter

Secretary Sydney George Yates OBE

Auditors Deloitte Touche Tohmatsu

Chartered Accountants

PO Box 1275 Port Moresby Papua New Guinea

Bankers Westpac Bank Limited, Papua New Guinea

Kina Bank Limited, Papua New Guinea

Credit Suisse, Australia Bank of Queensland, Australia

Stock Exchange PNG National Stock Exchange (PNGX)

Papua New Guinea

Broker Kina Securities Limited

Share Registry PNG Registries Limited

Part of Link Group Australia Level 4, Cuthbertson House,

Cuthbertson Street, Port Moresby NCD

PO Box 1265, Port Moresby NCD,

Papua New Guinea

Ph: +675 321 6377 or 321 6378

Fax: +675 321 6379 | Mb: +675 7601 7780

pngregistrieslimited@online.net.pg

Investment Manager Kina Funds Management Limited



KINA ASSET MANAGEMENT LIMITED

Level 9, Kina Bank Haus
Douglas Street
PO Box 1141
Port Moresby
Papua New Guinea

www.kaml.com.pg